



ACO. creating

the future of drainage

The worldwide ACO Group. A strong family you can rely on

The ACO Group is one of the global market leaders in the drainage technology sector. Climate change challenges us to come up with innovative solutions in response to new environmental influences. ACO adopts an integrated approach and focuses on professional drainage, efficient cleaning and the controlled drainage or reuse of water. The company's products comprise drainage channels and gullies, oil and grease separating systems, back flow systems and pumps as well as pressurised watertight basement and cellar windows and light shafts.

The family company, which is based in Rendsburg/Büdelsdorf, was founded on the grounds of the Carlshütte, the first industrial company in Schleswig-Holstein, in 1946. The ACO Group's innovation capability is the result of intensive research and development and expertise in the processing of polymer concrete, plastic, cast iron, stainless steel and reinforced concrete.

ACO Building Drainage Building safety - from the tender to the service

We are your expert in all technical and planning matters for drainage solutions in buildings. With experience and passion, we will find the most rational and economical solution for you which meets all professional and standard requirements.

Whether for residential or industrial construction, hospitals, hotels or shopping centres: we provide tailor-made advice - both in the design and for special channels and connections to the floor sealing systems. If necessary, we will calculate the vacuum drainage and assist you in the selection and configuration of the products.

www.aco-haustechnik.de





Head Office of the ACO Group in Rendsburg/Büdelsdorf

5,200

Members of staff in more than 47 countries (Europe, North America and South America, Asia,

1 billion

Euros turnover 2021

37

Production locations in 18 countries





ACO Academy for practical training

Proprietor Iver and Hans-Julius Ahlmann





Balcony and terrace drainage

Whether it's a light shower or heavy rain: If the rainwater on the surface of balconies and terraces is not drained away, the moisture can permanently damage the structure of the building. The planning and implementation of balcony and terrace drainage therefore requires maximum care from architects and installers, individual customisation and consequently a drainage system that is perfectly matched to the installation location.

In order to meet the high demands for flexibility and safety, ACO Building drainage has developed a standard-compliant range for the drainage of balconies and terraces, which includes tailor-made solutions for different floor structures and building heights. Whether it's a balcony slab made of waterproof concrete or a terrace in the form of a

reversed roof, balcony waterproofing with liquid plastics or waterproofing membrane, with or without insulation: the easy-to-install balcony range made of stainless steel 1.4301 in combination with the GM-X piping system is based on a modular principle and is suitable for both new buildings and renovations.



Modular construction

A variety of drains and versions for connection to the bonded seal, combined with the appropriate accessories, enable custom-fit solutions for every installation situation.

Manhole covers

There is a choice of gratings and sieves for upper balconies and for running the downpipe through balcony floors.



Flange connections

Balcony drain with optional adhesive flange, compression seal flange or wall flange for direct connection to existing building components. Suitable for liquid plastic, plastic membranes (PVC, FPO) or bituminous waterproofing membranes, depending on the type of flange.



Grating holders for balcony superstructures


Grating holder available with sieve holes or as standard grating holder in PE or stainless steel.

Can be shortened as

Overall heights

Various heights between 120-300 mm available.

Always fits: The gullies can be cut to the required thickness of the balcony slab on site.



Balcony drain

Balcony drains made of corrosion-resistant stainless steel 1.4301 in various nominal widths from DN 50 to DN 100 - with optional vertical or lateral outlet.



Downpipe

Matching GMX pipe system and fittings for each connection variant.

Practical casing bell


Balcony drains with a bell are gullies with an additional sleeve pipe. The gully can therefore be concreted flush directly into the balcony slab. This saves working time and costs, as there is no need for additional formwork or core drilling on site.

Suitable solutions for every balcony

Basic structure of the balcony




Balcony without waterproofing membrane



Balcony with waterproofing membrane



Balcony with waterproofing membrane and thermal insulation



Balcony with waterproofing membrane, reversed roof



Balcony with liquid plastic or bituminous waterproofing membrane

Matching balcony drains



Balcony drain







Balcony drain with compression seal flange





Balcony drain with compression seal flange + bottom part





Balcony drain with compression seal flange







Balcony drain with adhesive flange





Balcony drain with wall flange

Types of drainage

Balconies can be drained in two ways. Either via individual drains with pipe installation to the downpipe or with direct drains to direct the downpipe through the balcony drain.

Single drain

Single drains are used if the rainwater is to be discharged into the downpipe via a single drain. Balcony drains with lateral outlets are concreted directly into the balcony slab. For balcony drains with vertical outlets, the pipe can be routed horizontally under the balcony to the downpipe.

1

Balcony with liquid plastic

Balcony drain with adhesive flange and lateral outlet concreted into the balcony slab

2

Balcony with raised slabs

Balcony drain with compression seal flange and vertical outlet

Direct drainage

Direct drains are used when rainwater is to be discharged directly into the downpipe from the balcony above. Cost savings due to less pipe and fastening materials and quick installation.

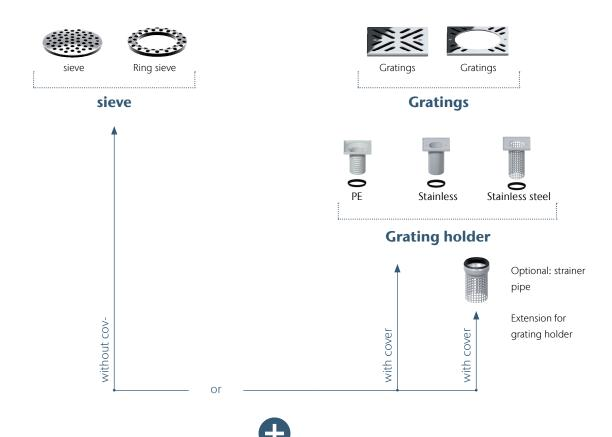
3


Balcony drain with wall flange


Balcony with liquid plastic, gravel fill and panels in the thermal insulation composite system



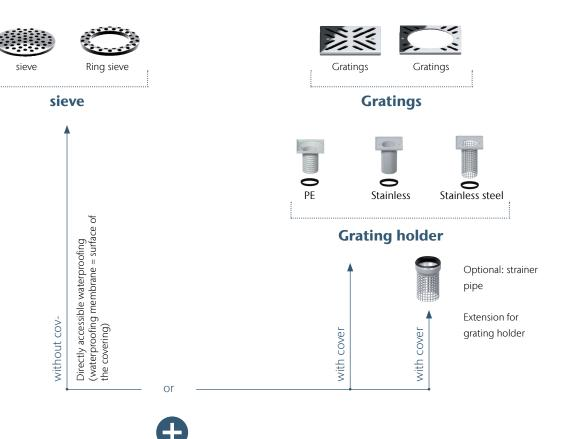
Combinable modular system

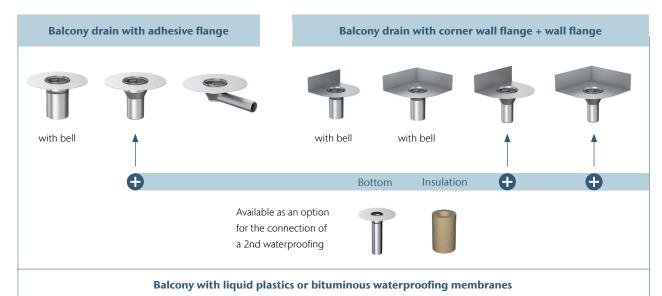





















ACO Balcony drain



Suitable for balconies without waterproofing membrane

- can be used as single or direct drain
- small core drillings Ø: DN 50 / DN 70 with 130 mm, DN 100 with 150 mm
- made of corrosion-resistant stainless steel
- Available with optional bell for direct cementing into the balcony slab



Balcony drain with bell for installation into a balcony slab without waterproofing



	Nominal diameter	Discharge capacity	Height	Article No.	Gross price
		[l/s]	[mm]		[€]
ACO Balcony drain					
	DN 70	5.5	200	0174.58.40	62.40
	DN 100	7.0		0174.58.50	82.20
ACO Balcony drain with bell, H 120 – 220 m	ım				
			120	0174.58.43	56.40
			140	0174.58.44	51.30
	DN 50	6.0	160	0174.58.45	64.90
	DN 30	0.0	180	0174.58.46	65.30
		***	200	0174.58.47	76.60
			220	0174.58.48	79.80
ACO Balcony drain with bell, H 120 – 240 m	ım				
		5.5	120	0174.52.64	62.60
			140	0174.52.67	59.90
			160	0174.52.70	63.80
	DN 70		180	0174.52.76	67.30
			200	0174.52.79	77.30
			220	0174.58.52	81.00
			240	0174.58.54	83.20
ACO Balcony drain with bell, H 120 – 220 m	ım				
		7.0	120	0174.52.65	92.00
			140	0174.52.68	90.00
	DN 100		160	0174.52.71	96.00
- 11	DN 100		180	0174.52.77	101.00
4			200	0174.52.80	106.00
			220	0174.58.53	109.00
ACO Balcony drain with bell, H 300 mm					
	DN 50	6.0		0174.58.55	64.00
	DN 70	5.5	300	0174.58.56	76.00
	DN 100	7.0		0174.58.57	95.00
ACO balcony drain with side outlet, 1.5°.					
	DN 50	2.4	98	0174.58.06	75.00
	DN 70	4.0	118	0174.58.07	95.00

^{*}with sieve, for 35 mm accumulation height

ACO Balcony drains - with compression seal



Suitable for balconies with waterproofing membrane or reverse roofs.

Combined with the bottom part: for balconies with waterproofing membrane and

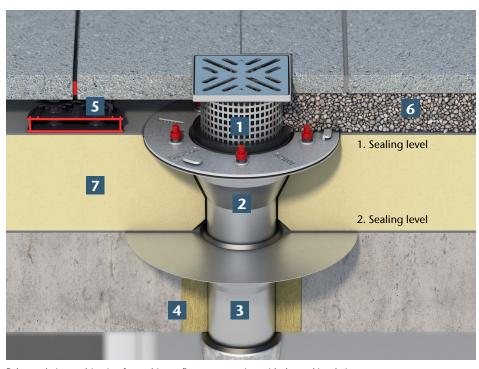
- can be used as single or direct drain
- can be used for various covering surfaces
- Bottom part for floor structure with thermal insulation
- made of corrosion-resistant stainless steel 1.4301
- small core drillings Ø: DN 50 / DN 70 with 130 mm, DN 100 with 150 mm



Balcony drain with compression seal flange for installation in a balcony slab with waterproofing membrane and additional covering surface







Balcony drain combination for multi-part floor construction with thermal insulation

- 1 Grating with sieve grating holder
- **2** Balcony drain with compression seal flange
- 3 Bottom section
- 4 Insulation casing
- 5 Version with elevated
- **6** Version with gravel fill and slabs
- 7 Thermal insulation

	Nominal diameter	Discharge capacity	Height	Article No.	Gross prices
		[l/s]	[mm]		[€]
ACO Balcony drain with compression se	eal flange				
	DN 50	5.0		0174.58.75	115.00
	DN 70	5.5	200	0174.58.76	120.00
	DN 100	7.0		0174.58.77	135.00
ACO Balcony drain with compression se	al flange and side outlet				
	DN 50	·· 2,4	94	0174.58.78	140.00
	DN 70	2.4	74	0174.58.79	150.00

^{*}with top frame and grating, for 35 mm accumulation height

ACO Balcony drains - with adhesive flange



Suitable for balconies with liquid plastics or bituminous waterproofing membranes

- can be used as single or direct drain
- Can be used for various covering surfacesregardless of the waterproofing layer
- made of corrosion-resistant stainless steel 1.4301
- small core drillings Ø: DN 50 / DN 70 with 130 mm, DN 100 with 150 mm



Balcony drain with adhesive flange for directly accessible waterproofing



	Nominal diameter	Discharge capacity	Height	Article No.	Gross prices
		[l/s]	[mm]		[€]
ACO Balcony drain with adhesive flange					
	DN 50	6.0		0174.58.00	76.60
	DN 70	5.5	200	0174.58.01	88.70
	DN 100	7.0		0174.58.02	103.00
ACO balcony drain with adhesive flange and	l bell				
			120	0174.58.10	84.20
			140	0174.58.11	85.30
			160	0174.58.12	87.50
	DN 50	6.0	180	0174.58.13	89.60
			200	0174.58.14	91.90
			220	0174.58.15	96.80
			300	0174.58.17	98.00
	***************************************		120	0174.58.20	93.00
			140	0174.58.21	95.30
		5.5	160	0174.58.22	96.90
	DN 70		180	0174.58.23	100.00
			200	0174.58.24	103.00
			220	0174.58.25	106.00
		•••	300	0174.58.27	112.00
		7.0	120	0174.58.30	116.00
			140	0174.58.31	119.00
			160	0174.58.32	121.00
	DN 100		180	0174.58.33	123.00
			200	0174.58.34	126.00
			220	0174.58.35	131.00
			300	0174.58.37	137.00
ACO Balcony drain with adhesive flange and	d side outlet, 1.5°				
	DN 50	2.4	95	0174.58.03	109.00
	DN 70	4.0	115	0174.58.04	145.00


^{*}with sieve, for 35 mm accumulation height

ACO Balcony drains - with flange



Suitable for balconies with liquid plastics or bituminous waterproofing membranes

- with wall or corner wall flange
- Minimum distance of 30 mm to the wall possible, distance to the wall can be adjusted as required
- can be used as single or direct drain
- Can be used for various covering surfacesregardless of the waterproofing layer
- made of corrosion-resistant stainless steel 1.4301
- small core drillings Ø: DN 50 / DN 70 with 130 mm, DN 100 with 150 mm



Balcony drain with wall flange for installation in a balcony slab with liquid plastic waterproofing and additional covering surface in the composite thermal insulation system



1/

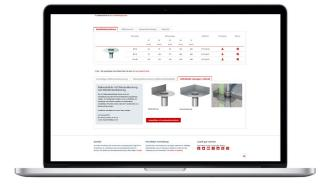
Ordering information

	Nominal diameter	Discharge capacity	Height	Wall distance/ Corner wall distance	Article No.	Gross prices
		[l/s]	[mm]	[mm]		[€]
ACO balcony drain with wa	ll flange and adhesive	e flange				
	DN 50	6.0			0174.58.80	121.00
	DN 70	5.5	200	30	0174.58.81	131.00
	DN 100	7.0			0174.58.82	141.00
ACO balcony drain with wa	ll flange, adhesive fla	nge and bell				
	DN 50	6.0			0174.58.83	140.00
	DN 70	5.5	200	30	0174.58.84	153.00
	DN 100	7.0			0174.58.85	175.00
ACO balcony drain with cor	ner wall flange and a	dhesive flange				
	DN 50	6.0			0174.58.90	141.00
	DN 70	5.5	200	30	0174.58.91	154.00
	DN 100	7.0			0174.58.92	164.00
ACO balcony drain with cor	ner wall flange, adhe	sive flange and bell				
	DN 50	6.0			0174.58.93	157.00
	DN 70	5.5	200	30	0174.58.94	168.00
	DN 100	7.0			0174.58.95	185.00

Measurement sheet for variable wall spacing

The wall clearances and construction heights required for the building project can be entered into the ACO measurement sheet http://aco.me/aufmassbalkonablauf.

Please send the completed measurement sheet to the following email address: haustechnik@aco.com



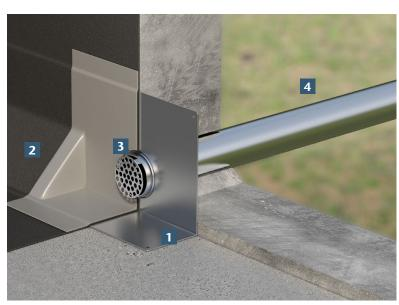
	Designation	Nominal diameter Article No.		Gross prices	
		[mm]		[€]	
	PE ACO grating holder	DN 50 DN 70	0174.58.61	19.90	
	with retaining ring	DN 100	0174.58.71	26.00	
	Stainless steel ACO grating holder	DN 50 DN 70	0174.58.62	45.30	
	with retaining ring	DN 100	0174.58.72	58.30	
- 4111110 -	Stainless steel ACO sieve grating holder	DN 50 DN 70	0174.58.63	56.50	
	with retaining ring	DN 100	0174.58.73	66.40	
	ACO strainer pipe	DN 50 DN 70 DN 100 DN 100 DN 50 DN 70 DN 100 0174.58.6 DN 100 0174.58.6 DN 100 0174.58.6 DN 100 0174.58.6 DN 50 DN 70 DN 100 0174.52.4 DN 50 DN 70 DN 100 0174.52.5 DN 50 DN 70 DN 100 0174.52.5 DN 50 DN 70 DN 100 0174.52.6 DN 50 DN 70 DN 100 0174.52.6 DN 50 DN 70 DN 100 0174.52.6 DN 50 DN 70 DN 100 0174.52.6		72.70	
		DN 100	0174.58.74	77.40	
	sieve	DN 70	0174.96.82	6.40	
	Ring sieve		0174.58.65	6.40	
	Ring sieve	DN 70	0174.52.56	7.60	
	Ring sieve		0174.52.57	11.50	
	Gratings	DN 70	0174.52.58	14.70 18.70	
	Gratings		0174.58.66	13.90	
	Gratings	DN 70	0174.52.60	15.30	
	Gratings	DN 100	0174.52.61	18.70	
		DN 50	0174.58.86	60.00	
	Bottom part of the balcony drain	DN 70	0174.58.87	70.00	
		DN 100	0174.58.88	90.00	
	•	DN 50	0174.59.09	90.00	
	Insulating sleeve for lower part of balcony drain	DN 70	0174.59.10	97.00	
	,	DN 100	0174.59.11	97.00	



- Spouts for emergency and main drainage
- suitable for bending the flange on site
- Drainage into the open or via downpipe
- suitable for liquid plastics and bituminous waterproofing membranes



ACO spout for emergency drainage - sealed with liquid plastic



ACO spout for emergency drainage - sealed with bituminous waterproofing membrane on connection wedge and liquid plastic in the area of the spout

- 1 on-site folding of the flange
- **2** bituminous waterproofing membrane on wedge
- 3 Connection of ACO spout with liquid plastic
- 4 Drainage into the open or alternatively connected to a downpipe



ACO spout for main drainage - flush with the balcony slab, sealed with liquid plastic sealant.




ACO spout for main drainage - flush with the balcony slab, sealed with bituminous waterproofing membrane and liquid plastic in the area of the spout.

	Nominal diameter	Discharge capacity		Length		Gross prices
		the open	Drainage with attached GM-X pipe unit			
			l/s]	[mm]		[€]
ACO spout for bending on site						
	DN 50	0.4	0.5		0174.58.97	74.00
0	DN 70	0.6	0.7	800	0174.58.98	85.00
	DN 100	0.7	0.8		0174.58.99	115.00

^{*}with grating for spout, at 35 mm accumulation height

Accessories

Nominal diameter	Designation		Gross prices
			[€]
DN 50 DN 70 DN 100 DN 50		0174.59.00	25.00
DN 70	Grating for spout	0174.59.01	43.00
DN 100		0174.59.02	60.00
DN 50	DN 50 Gating for spout	0174.59.03	25.00
DN 70		0174.59.04	40.00
DN 100		0174.59.05	56.00
	DN 50 DN 70 DN 100 DN 50 DN 70 DN 70 DN 100	DN 50 DN 70 Grating for spout DN 100 DN 50 DN 70 Gating for spout for emergency drainage DN 100	DN 50 DN 70 Grating for spout DN 100 DN 50 DN 50 Gating for spout O174.59.02 DN 50 Gating for spout for emergency drainage





GM-X steel drainpipes

The use of the highly stable GM-X pipe system is the cornerstone of safe rainwater drainage in all aspects of building drainage from balconies and roof areas. In order to meet the requirements of building planning law, ACO Building Drainage offers a complete GM-X range of drainage pipes and fittings made of galvanised steel. The large selection of fittings and connections enable the GM-X pipe system to be professionally and quickly installed on balcony drains or the spout.

- galvanised steel drainage pipe system
- DN 32 DN 300
- Sound insulation tested according to DIN 4109 and VDI 4100
- highly stable, durable material
- Conforms to DIN EN 1123
- Building material class A1, non-combustible according to DIN 4102 and DIN EN 13501

Each ACO Building Material product supports the ACO system chain









- Floor drainage
- Bath drainage
- Roof drainage
- Multi-storey car park drain-age
- Balcony and terrace drain-age
- Pipe systems
- Grease separator
- Starch separators
- Light liquid separator
- Process engineering
- Backflow systems
- Lifting Plants



ACO Haustechnik

ACO Passavant GmbH Im Gewerbepark 11c 36466 Dermbach Tel. 036965 819-0 Fax 036965 819-361

haustechnik@aco.com

www.aco-haustechnik.de